# **MATERIALS:**

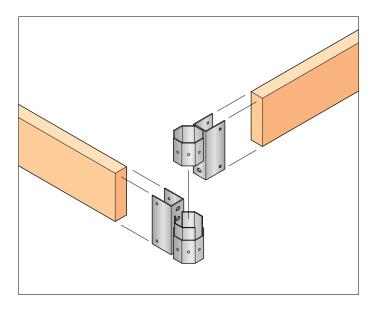
2 x 6 x 8' cedar boards (9) corner brackets (3 packages) 5010-024 #8 x 1  $^{1}$ /4" green square drive deck screws (100 pack) 2183-299 exterior finish

# STEP 1:

Cut 6 boards to 90" long and cut 6 boards to 36" long. Apply an exterior grade finish to all surfaces of each board. Allow the boards to dry completely.

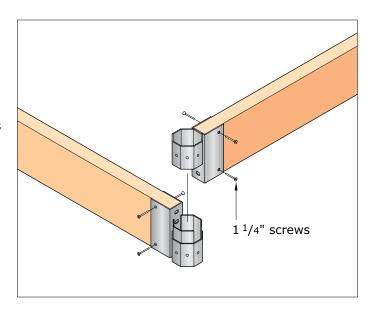
#### STEP 2:

Slide each pair of brackets over the board ends that will make up each corner.

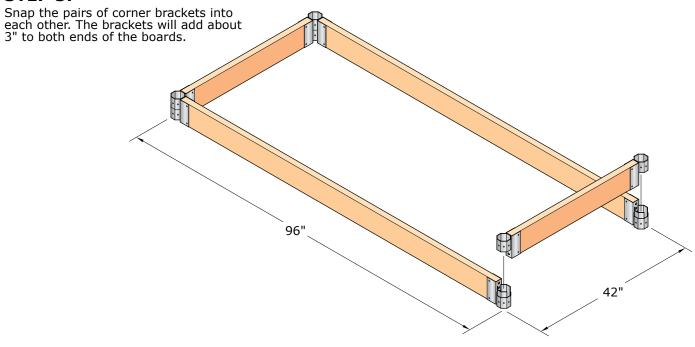


# STEP 3:

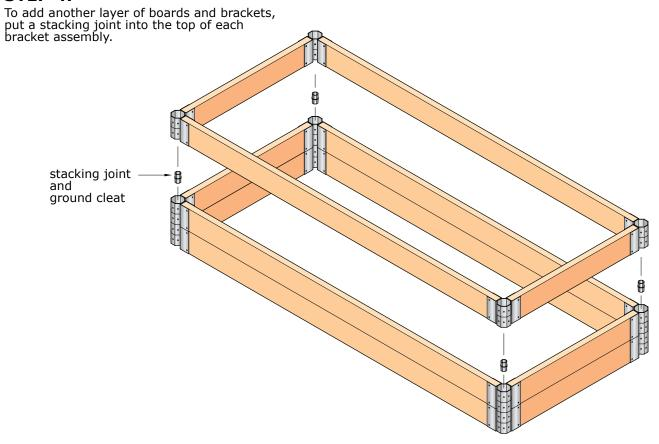
Fasten the brackets to the boards with  $1\,^1/4$ " exterior screws. For extra strength, drive screws in on both sides of the brackets.



# **STEP 3:**



# STEP 4:



**STEP 5:** 

To finish the tops of the corner brackets, snap a decorative top cap into the top of each corner.

